# The ANDE Rapid DNA System in Law Enforcement, Military, and Disaster Victim Identification Applications

Richard F Selden, MD, PhD Founder and Chief Scientific Officer



#### **ANDE Overview**





"Rapid DNA describes the fully automated (hands free) process of developing a CODIS Core STR profile from a reference sample buccal swab. The "swab in – profile out" process consists of automated extraction, amplification, separation, detection and allele calling without human intervention."

https://www.fbi.gov/services/laboratory/biometric-analysis/codis/rapid-dna-analysis

### The ANDE 6C Instrument




- Capable of running the Flexplex<sup>TM</sup> 27 assay based on 6-color detection
- On board Expert System
- Purification, PCR, electrophoresis identical to NDIS-approved system
- Enhanced ruggedization for mobile applications in austere environments (MIL STD 810G, including 2-foot drop)
- Operates outdoors and on generator power



# The FlexPlex A-Chip and I-Chip



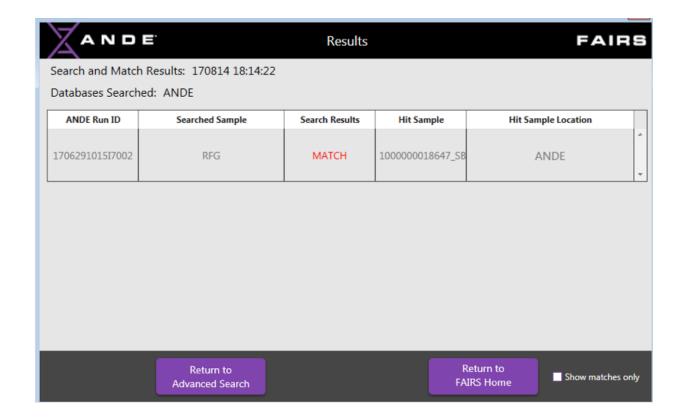
- Integrate all process steps required for DNA analysis in a single consumable.
- A-Chip: Single-use plastic disposable processes up to five buccal swabs per run.
- I-Chip: Single-use plastic disposable processes up to four casework/DVI/SSE samples per run.
- All reagents on board and stable for 6 months at room temperature; no refrigeration required.
- Identical structure to the NDIS-approved PP16 Chip



## **FAIRS Software**



- Fully-integrated software package
- Database creation (import from ANDE and existing lab databases) and export
- Allows connection of a federation of instruments
- Search and match software
- Kinship software
- Full reporting functionalities



## Simplicity of Operation for Lab or Field





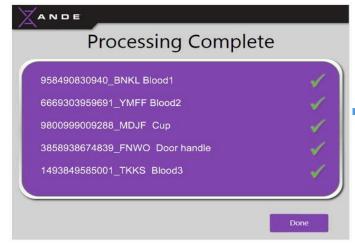
1. Collect sample




4. Load Chip into ANDE and close door to start



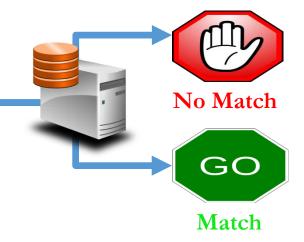
2. Scan RFID on sample cap



5. In less than two hours, processing is complete



3. Load samples in Chip



6. Search database—Actionable Results





#### Minimize points of potential system failure:

- Single consumable designed for ease of use
- Ensure sample tracking (e.g. RFID embedded in swab)
- Focus on minimizing contamination by user (e.g. locking swabs)
- Ruggedize system to avoid damage at the booking station
- Eliminate routine instrument calibration/adjustment: avoid service techs interfering with normal booking station process flow





#### Minimize mishandling of data

- User classes with tiered privileges
  - Operator: Police Officer/Warfighter/First Responder; no access to STR data
  - Admin: Forensic Analyst; access to STR data
  - SuperAdmin: Supervisor; access to STR data, ability to delete data and configure system
- Encryption—Booking station sample processing, successful run completion, and data upload performed without disclosing the STR profiles themselves

# Developmental Validation Goals



- Demonstrate reliability, reproducibility, and robustness of the system. NDIS-approved system is based on CODIS core 13 loci; DV for CODIS core 20 loci (FlexPlex 27) is in progress
- Validate a full Rapid DNA System including an on-board Expert System for use with single source reference buccal swabs
- Incorporate knowledge and expertise of NDIS-participating forensic laboratories
- Utilize real-world buccal samples whenever possible
- Comply with the NDIS Operational Procedures, FBI's Quality Assurance Standards and SWGDAM guidelines
- Obtain the first NDIS Approval of a Rapid DNA System

NDIS Approval for use by accredited forensic laboratories is a critical step for adoption in police booking stations

## Developmental Validation Test Sites



#### **Laboratory Testing Sites**

Alabama Department of Forensic Sciences

Michigan State Police

Florida Department of Law Enforcement

Pennsylvania State Police

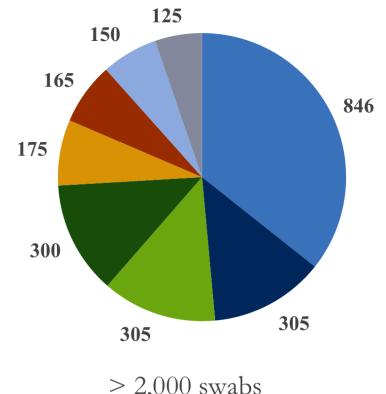
Dubai Police GHQ, Gen. Dept. Forensic Sciences &

Criminology

Defense Forensic Science Center, Office of Chief Scientist

National Institute of Standards and Technology

**ANDE** 

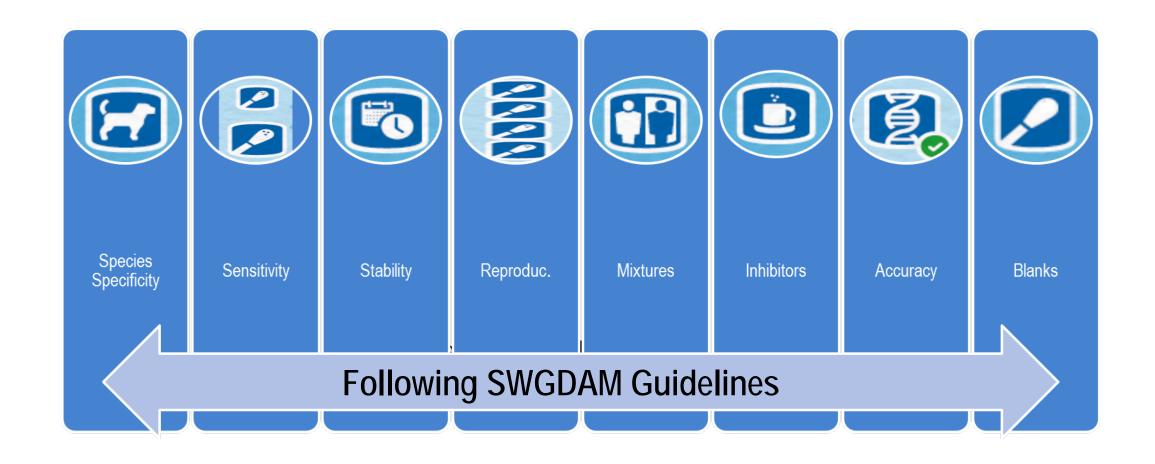


> 2,000 swabs

• ANDE worked closely with the labs, SWGDAM, and the FBI to evaluate reliability, reproducibility and robustness for the forensic community.

## Developmental Validation: Experimental Studies





# Reproducibility



#### **Buccal Swabs**

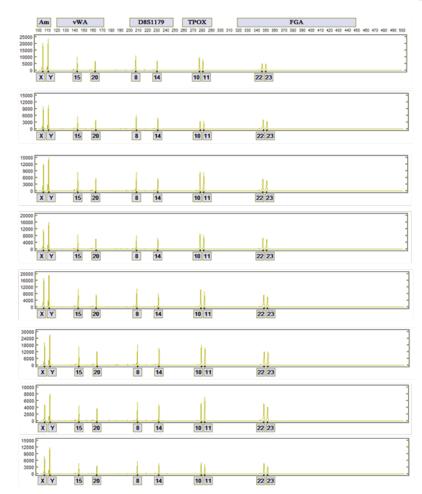
- 10 unique individuals
- 2 replicates per lab
- 2 different lot numbers

#### **Purified DNA**

- 3 unique individuals
- 2 replicates per lab
- 2 different lot numbers

#### **NIST SRM**

NIST-traceable swab was created



• Full concordance among replicates and with conventional lab testing

## **Inhibitors**



• 20 different substances in duplicate

Beer	Lipstick		
Bloody swab	Mint		
Cheetos	Mouthwash		
Chocolate	Soda (2 brands)		
Cigarette	Sugar		
Coffee (2 brands)	Tea		
Gum (2 brands)	Tobacco Dip		
Lip Balm	Toothpaste (2 brands)		

System was robust in presence of common oral inhibitors

# Appropriate Controls: Blanks/Contamination



#### • 4 configurations (128 blank swabs total)


Sample-blank-sample

Blank-sample-blank

Sample-sample-sample-blank

Blank-sample-sample-sample






No blanks had called peaks

# Accuracy Sample Set



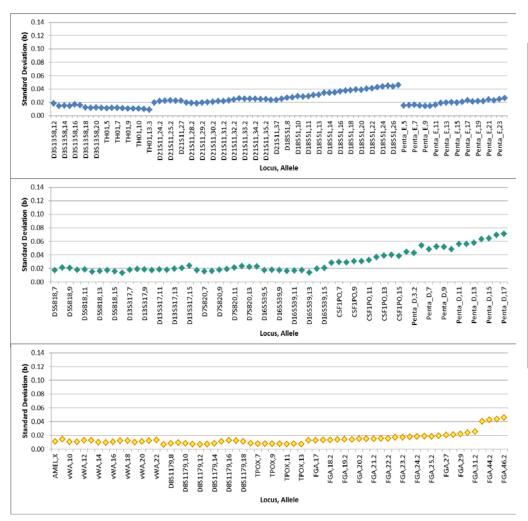


- 1398 unique individuals typed
- Conventional STR Typing with PowerPlex® 16 HS
- Performed by all 8 laboratories

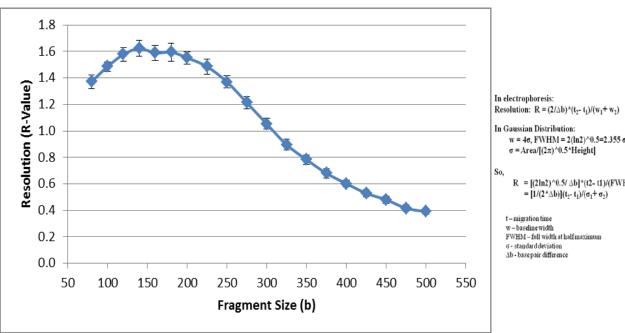
# Accuracy: Precision and Resolution



(n=418 allelic ladders across 14 instruments)



Variation is well below target value of 0.5 bases



R values  $\geq 0.2$  indicates single base resolution

# Accuracy: Concordance



	Number of Samples	Percentage
Samples Assessed for Concordance	1368	
Concordant Samples	1367	99.93%
Concordant Alleles	35567	99.997%
Discordant Samples	1	0.07%
Discordant Alleles	1	0.0028%

• First pass success rate for the CODIS core 13 (including Expert System review) = 91%

## NDIS Approval: Conclusions



#### Study Design

- Partner support
- Buccal swabs
- No user modifications
- SWGDAM Guidelines
- Included fully-integrated
  Expert System

#### System Performance

- Concordant with lab results
- Mixtures flagged
- Reproducible at 8 locations
- Single base resolution

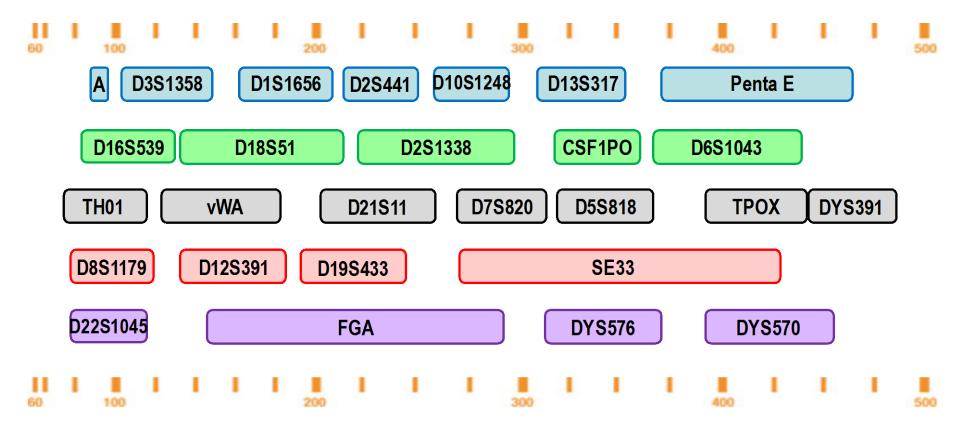
#### Successful Results

- First pass success 91%
- Concordance over 99.99%
- NDIS approval in March 2016

- March 2016: First and only NDIS approved Rapid DNA Analysis System for complete Rapid DNA Analysis, included Expert System for automated allele calling (PP16, buccal swabs)
- August 2016: Developmental Validation study for the FlexPlex assay initiated to be compliant with CODIS core 20 standard

## The FlexPlex<sup>TM</sup> Rapid DNA Assay

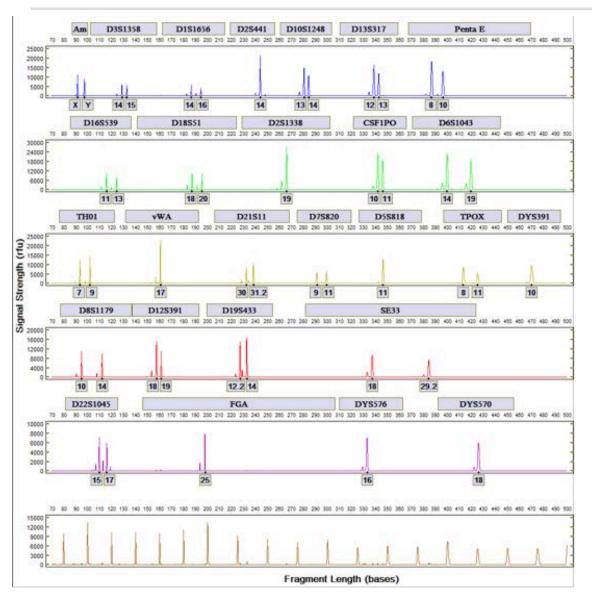


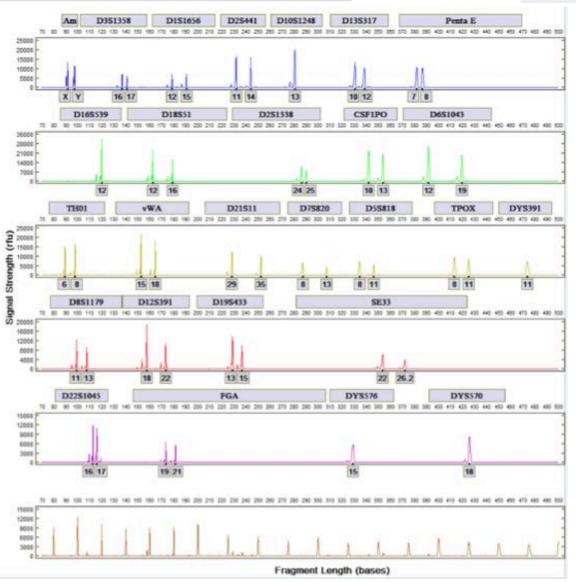


- Global compatibility: Contains all CODIS 20, European Standard, UK, Interpol, German, Australian STR loci; also contains D6, broadly used in China
- Based on Promega's Fusion 6C chemistry

## Processing Casework Samples: Blood on FTA (L) and Tile (R)








## **Processing Casework Samples: Oral Epithelial Cells**

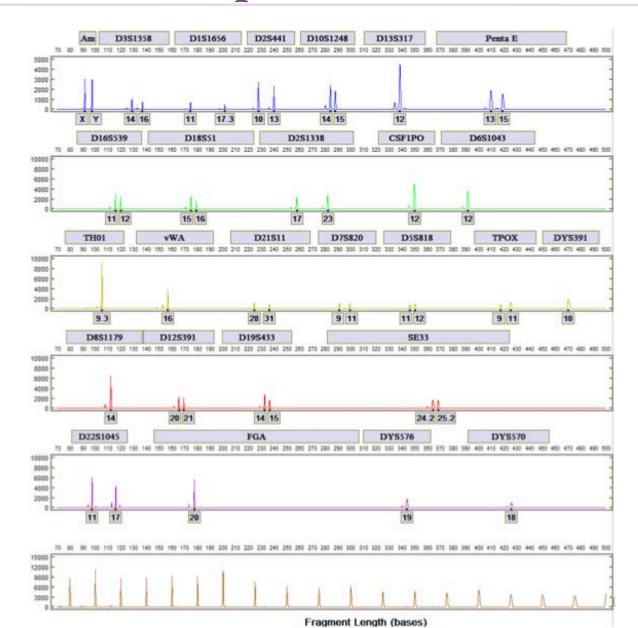






# Processing Touch Samples: Gum





# Third Party ANDE Ruggedization Testing



- Instrument
  - Shock (MIL-STD-810G)
  - Vibration (MIL-STD-810G)
  - Operating altitude (>8000 feet)
  - Operating humidity (>90%)
  - Chips
    - Shock (MIL-STD-810G)
    - Vibration (MIL-STD-810G)
    - Storage temperature  $(0 45^{\circ}C)$
    - Storage altitude (>8000 feet)
- Chips subjected to environmental and transport testing performed at > 93% success and no test condition impacted performance.

### Disaster Victim Identification

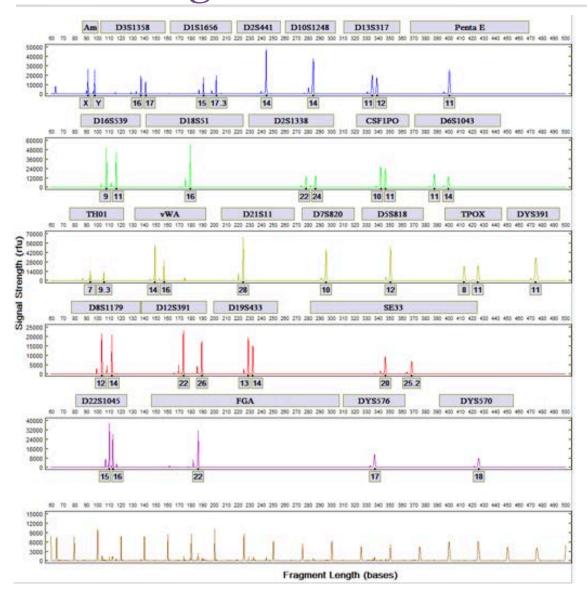


#### Rationale for Rapid DNA

- Conventional processing of DVI samples requires sophisticated equipment, highly skilled technical operators, complex data interpretation, and kinship analysis—all of which require significant time.
- Local laboratories may be rendered non-functional by the disaster, and other laboratories may be overwhelmed by the volume of samples to be analyzed.
- Even a relatively small disaster such as a plane crash can take years for body parts to be identified.
- When large mass disasters occur, bodies may be unidentified for years or decades. The 2004 Indian Ocean earthquake and tsunami is a tragic example—more than a decade later, thousands of victims remain unidentified.

## Processing Bone: Two Hours Outside the Lab

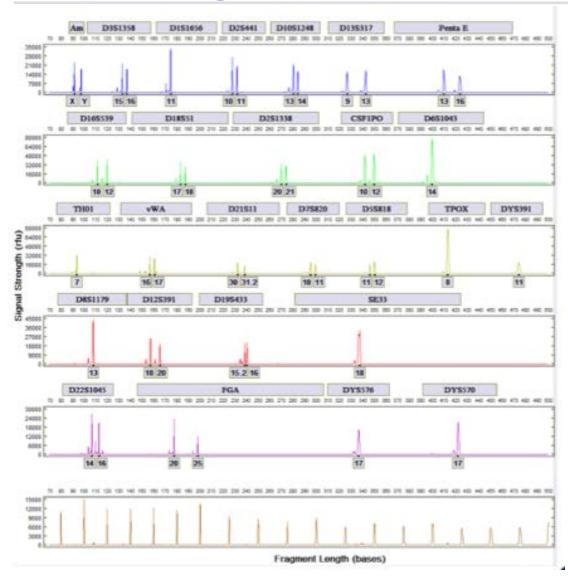







# **Processing Muscle**





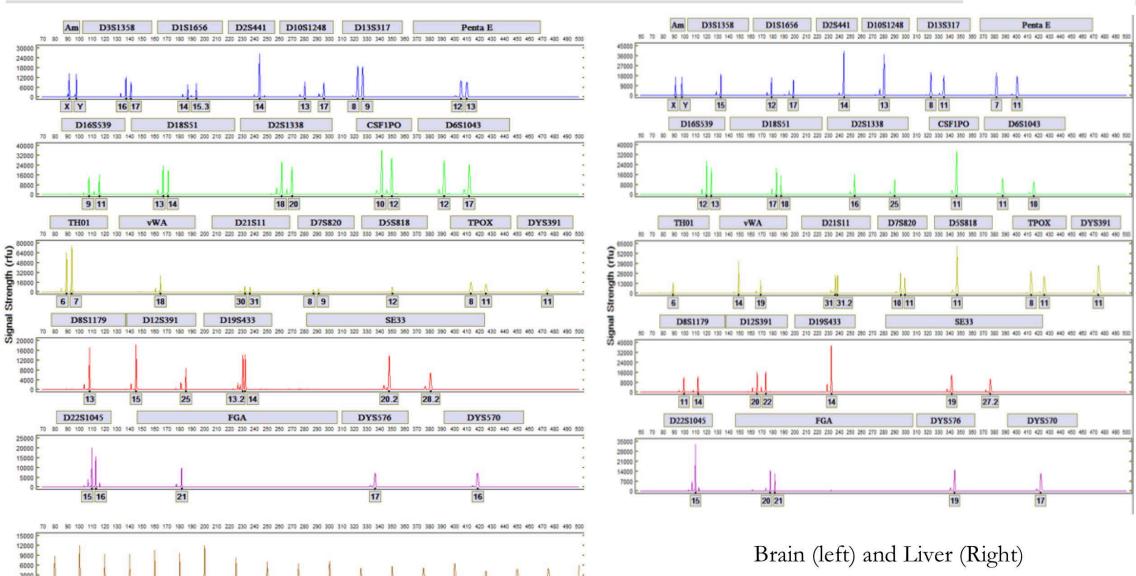




- Very small quantities required with fresh tissue (about the size or a grain of rice)
- Surveyed a wide range of muscle types

# Other Tissue Types





NetBio Confidential

Fragment Length (bases)





#### Cases with Probability of Kinship >99.5%

Relationship	Total Cases	CODIS 13	CODIS 20	FlexPlex 27
Full Sibling	N = 50	38	44	46
Half Sibling	N = 7	1	2	3
Grandparent-Grandchild	N = 22	3	4	8

- The FlexPlex Assay, based on 27 STR loci, is the most powerful kinship assay currently available. FlexPlex allows high probability determinations where other assays fail.
- FAIRS Kinship Software performs calculations on FlexPlex data generated by ANDE and other assays generated in the lab
- ANDE is ruggedized, portable, and runs off generator power, and, in tandem with FAIRS, allows kinship determination in embassies, at borders and ports, and at disaster sites.

### **Conclusions**



- First and Only NDIS approval for a Rapid DNA System
  - Buccal swabs, CODIS 13 approval received March 2016. Integrated Expert System capable of database searching without analyst data interpretation.
  - FlexPlex 27 DV in progress
- ANDE integrates all DNA analysis processes into a single desktop-sized unit that can easily be operated by non-technical users.
- The FlexPlex 6-color, 27-locus assay provides improved discrimination power of autosomal STR loci for increased compatibility with international databases and kinship determination.
- Chips provide an efficient means for analysis of reference, casework, disaster victim identification, and sensitive site exploitation samples.
- FAIRS software allows database management, search and match, and kinship modules.
- ANDE is ruggedized, portable, and runs off generator power, allowing DNA analysis in compromised environments with minimal infrastructure.
- Contact: Richard F Selden, MD, PhD rfs4n6@ANDE.com

